Hands-on experiments for primary schools using temperature sensors and data-logging

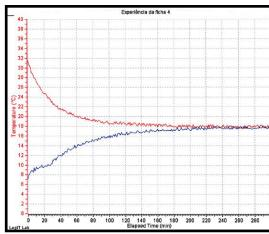
António Miguel Silva Escola eb1 de Areia – Av. Nossa Senhora de Fátima 4480-125 Árvore, Portugal to.silva@gmail.com

M.Gabriela T. Cepeda Ribeiro
REQUIMTE, Faculdade de Ciências, Universidade do Porto
R. Campo Alegre 687, Porto 4169-007, Portugal
gribeiro@fc.up.pt

Keywords: Primary Schools, Temperature, Learning, ICT, Data-logging.

ABSTRACT

Experiment 1 - In this experiment two jars are used with the same volume water. In one of the jars the temperature of the water is below environment temperature and in the other the water' temperature is higher. Using temperature sensors the establishment of thermal equilibrium is studied (Figure 1).






Figure 1. Experiment 1

Experiment 2 – In this experiment three flasks are used with the same volume of cold water. Two of them are covered with different materials that are used as thermal insulators. Thermal equilibrium is studied using temperature sensors (Figure 2).

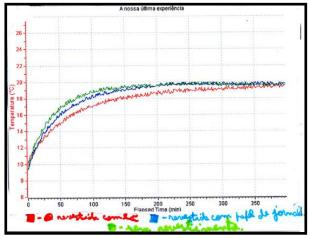




Figure 2 – Experiment 2